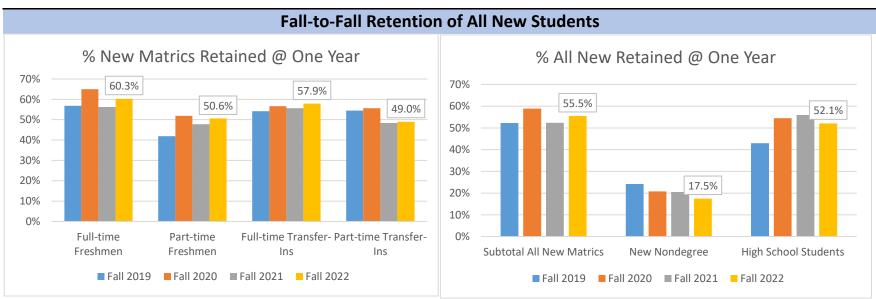
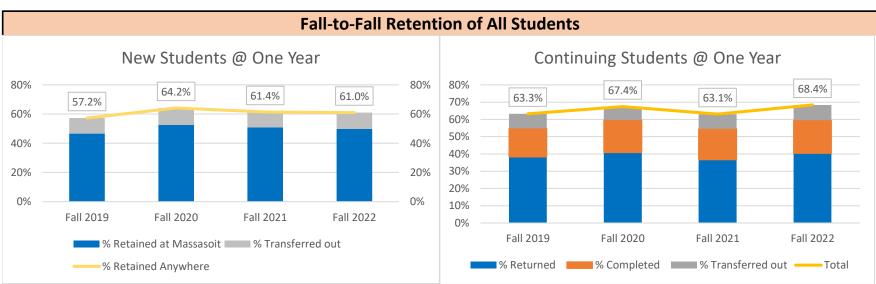
Fall-to-Fall Retention of First-Time, Degree/Certificate Seeking Freshmen					
	Fall 2018 cohort	Fall 2019 cohort	Fall 2020 cohort	Fall 2021 cohort	Fall 2022 cohort
Full-time Freshmen	833	852	545	583	504
% Retained at Massasoit	57.0%	56.8%	65.0%	56.3%	60.3%
% Transferred out	4.2%	4.6%	5.1%	8.7%	6.5%
% Retained Anywhere	61.2%	61.4%	70.1%	65.0%	66.9%
Part-time Freshmen	517	461	341	421	352
% Retained at Massasoit	45.8%	41.9%	51.9%	47.7%	50.6%
% Transferred out	3.1%	2.4%	4.7%	4.8%	4.8%
% Retained Anywhere	48.9%	44.3%	56.6%	52.5%	55.4%
Fall-to-Fall Retention of Other New Matriculated Students					
10.000	Fall 2018 cohort	Fall 2019 cohort	Fall 2020 cohort	Fall 2021 cohort	Fall 2022 cohort
Full-time Transfer-Ins	248	205	129	124	138
% Retained at Massasoit	53.2%	54.1%	56.6%	55.6%	58.0%
% Transferred out	11.3%	15.6%	11.6%	16.1%	15.2%
% Retained Anywhere	64.5%	69.8%	68.2%	71.8%	73.2%
Part-time Transfer-Ins	289	235	187	190	153
% Retained at Massasoit	52.2%	54.5%	55.6%	48.4%	49.0%
% Transferred out	9.7%	7.2%	11.2%	12.1%	23.5%
% Retained Anywhere	61.9%	61.7%	66.8%	60.5%	72.5%
Total All New Matriculated	1887	1753	1202	1318	1147
% Retained at Massasoit	52.7%	52.3%	58.9%	52.4%	55.5%
% Retained Anywhere	58.4%	57.9%	65.6%	61.0%	64.9%
76 Neturica Ariy Where	30.470	37.570	03.070	01.070	04.570
Fall-to-Fall Retention of New, Nondegree Students					
	Fall 2018 cohort	Fall 2019 cohort	Fall 2020 cohort	Fall 2021 cohort	Fall 2022 cohort
AL AL ()					
New Nondegree (FT & PT)	266	368	270	185	251
New Nondegree (FT & PT)  % Retained at Massasoit	<b>266</b> 20.3%	368 24.2%	<b>270</b> 20.7%	<b>185</b> 20.5%	<b>251</b> 17.5%
% Retained at Massasoit	20.3%	24.2%	20.7%	20.5%	17.5%
% Retained at Massasoit % Transferred out % Retained Anywhere	20.3% 25.6%	24.2% 20.1%	20.7% 25.2%	20.5% 15.7%	17.5% 20.3%
% Retained at Massasoit % Transferred out	20.3% 25.6% 45.9%	24.2% 20.1% 44.3%	20.7% 25.2% 45.9%	20.5% 15.7% 36.2%	17.5% 20.3% 37.8%
% Retained at Massasoit % Transferred out % Retained Anywhere  High School Students (FT & PT)	20.3% 25.6% 45.9% 485	24.2% 20.1% 44.3% 468	20.7% 25.2% 45.9% 543	20.5% 15.7% 36.2% 693	17.5% 20.3% 37.8% 609
% Retained at Massasoit % Transferred out % Retained Anywhere  High School Students (FT & PT) % Retained at Massasoit	20.3% 25.6% 45.9% 485 29.1%	24.2% 20.1% 44.3% 468 42.9%	20.7% 25.2% 45.9% 543 54.5%	20.5% 15.7% 36.2% 693 56.0%	17.5% 20.3% 37.8% 609 52.1%
% Retained at Massasoit % Transferred out % Retained Anywhere  High School Students (FT & PT) % Retained at Massasoit % Transferred out	20.3% 25.6% 45.9% 485 29.1% 20.2% 49.3%	24.2% 20.1% 44.3% 468 42.9% 22.0% 65.0%	20.7% 25.2% 45.9% 543 54.5% 15.7% 70.2%	20.5% 15.7% 36.2% 693 56.0% 12.8%	17.5% 20.3% 37.8% 609 52.1% 11.3%
% Retained at Massasoit % Transferred out % Retained Anywhere  High School Students (FT & PT) % Retained at Massasoit % Transferred out % Retained Anywhere	20.3% 25.6% 45.9% 485 29.1% 20.2% 49.3% students are include	24.2% 20.1% 44.3% 468 42.9% 22.0% 65.0% d, whether or not no	20.7% 25.2% 45.9% 543 54.5% 15.7% 70.2% ew to Massasoit.	20.5% 15.7% 36.2% 693 56.0% 12.8% 68.8%	17.5% 20.3% 37.8% 609 52.1% 11.3% 63.4%
% Retained at Massasoit % Transferred out % Retained Anywhere  High School Students (FT & PT) % Retained at Massasoit % Transferred out % Retained Anywhere  For purposes of this report, all high school	20.3% 25.6% 45.9% 485 29.1% 20.2% 49.3%	24.2% 20.1% 44.3% 468 42.9% 22.0% 65.0%	20.7% 25.2% 45.9% 543 54.5% 15.7% 70.2%	20.5% 15.7% 36.2% 693 56.0% 12.8%	17.5% 20.3% 37.8% 609 52.1% 11.3%
% Retained at Massasoit % Transferred out % Retained Anywhere  High School Students (FT & PT) % Retained at Massasoit % Transferred out % Retained Anywhere  For purposes of this report, all high school  Total All New	20.3% 25.6% 45.9% 485 29.1% 20.2% 49.3% students are included	24.2% 20.1% 44.3% 468 42.9% 22.0% 65.0% d, whether or not not	20.7% 25.2% 45.9% 543 54.5% 15.7% 70.2% ew to Massasoit.	20.5% 15.7% 36.2% 693 56.0% 12.8% 68.8%	17.5% 20.3% 37.8% 609 52.1% 11.3% 63.4%
% Retained at Massasoit % Transferred out % Retained Anywhere  High School Students (FT & PT) % Retained at Massasoit % Transferred out % Retained Anywhere  For purposes of this report, all high school  Total All New % Retained at Massasoit % Retained Anywhere	20.3% 25.6% 45.9% 485 29.1% 20.2% 49.3% students are included 2638 45.1% 55.5%	24.2% 20.1% 44.3% 468 42.9% 22.0% 65.0% d, whether or not not 2589 46.6% 57.2%	20.7% 25.2% 45.9% 543 54.5% 15.7% 70.2% ew to Massasoit. 2015 52.6% 64.2%	20.5% 15.7% 36.2% 693 56.0% 12.8% 68.8% 2196 50.8% 61.4%	17.5% 20.3% 37.8% 609 52.1% 11.3% 63.4%
% Retained at Massasoit % Transferred out % Retained Anywhere  High School Students (FT & PT) % Retained at Massasoit % Transferred out % Retained Anywhere  For purposes of this report, all high school  Total All New % Retained at Massasoit % Retained Anywhere	20.3% 25.6% 45.9% 485 29.1% 20.2% 49.3% students are include 2638 45.1% 55.5% to-Fall Reten	24.2% 20.1% 44.3%  468 42.9% 22.0% 65.0% d, whether or not	20.7% 25.2% 45.9%  543 54.5% 15.7% 70.2% ew to Massasoit.  2015 52.6% 64.2%  nuing Studer	20.5% 15.7% 36.2% 693 56.0% 12.8% 68.8% 2196 50.8% 61.4%	17.5% 20.3% 37.8% 609 52.1% 11.3% 63.4% 2007 49.7% 61.0%
% Retained at Massasoit % Transferred out % Retained Anywhere  High School Students (FT & PT) % Retained at Massasoit % Transferred out % Retained Anywhere  For purposes of this report, all high school  Total All New % Retained at Massasoit % Retained Anywhere  Fall-	20.3% 25.6% 45.9%  485 29.1% 20.2% 49.3%  students are include 2638 45.1% 55.5%  to-Fall Reten Fall 2018 cohort	24.2% 20.1% 44.3%  468 42.9% 22.0% 65.0%  d, whether or not not 2589 46.6% 57.2%  tion of Conti Fall 2019 cohort	20.7% 25.2% 45.9%  543 54.5% 15.7% 70.2%  ew to Massasoit.  2015 52.6% 64.2%  nuing Studer Fall 2020 cohort	20.5% 15.7% 36.2% 693 56.0% 12.8% 68.8% 2196 50.8% 61.4% Pall 2021 cohort	17.5% 20.3% 37.8%  609 52.1% 11.3% 63.4%  2007 49.7% 61.0%
% Retained at Massasoit % Transferred out % Retained Anywhere  High School Students (FT & PT) % Retained at Massasoit % Transferred out % Retained Anywhere  For purposes of this report, all high school  Total All New % Retained at Massasoit % Retained Anywhere  Fall-  Continuing Students	20.3% 25.6% 45.9%  485 29.1% 20.2% 49.3%  students are include 2638 45.1% 55.5%  to-Fall Reten Fall 2018 cohort 4357	24.2% 20.1% 44.3%  468 42.9% 22.0% 65.0%  d, whether or not not 2589 46.6% 57.2%  tion of Conti Fall 2019 cohort 4048	20.7% 25.2% 45.9%  543 54.5% 15.7% 70.2% ew to Massasoit.  2015 52.6% 64.2%  nuing Studer Fall 2020 cohort 3650	20.5% 15.7% 36.2% 693 56.0% 12.8% 68.8% 2196 50.8% 61.4% 1ts Fall 2021 cohort	17.5% 20.3% 37.8%  609 52.1% 11.3% 63.4%  2007 49.7% 61.0%  Fall 2022 cohort 2803
% Retained at Massasoit % Transferred out % Retained Anywhere  High School Students (FT & PT) % Retained at Massasoit % Transferred out % Retained Anywhere  For purposes of this report, all high school  Total All New % Retained at Massasoit % Retained Anywhere  Fall-  Continuing Students % Retained at Massasoit	20.3% 25.6% 45.9%  485 29.1% 20.2% 49.3%  students are include  2638 45.1% 55.5%  to-Fall Reten Fall 2018 cohort  4357 57.6%	24.2% 20.1% 44.3%  468 42.9% 22.0% 65.0%  d, whether or not not 2589 46.6% 57.2%  tion of Conti Fall 2019 cohort 4048 54.8%	20.7% 25.2% 45.9%  543 54.5% 15.7% 70.2%  ew to Massasoit.  2015 52.6% 64.2%  nuing Studer Fall 2020 cohort  3650 59.6%	20.5% 15.7% 36.2% 693 56.0% 12.8% 68.8% 2196 50.8% 61.4% Ts Fall 2021 cohort 3289 54.5%	17.5% 20.3% 37.8%  609 52.1% 11.3% 63.4%  2007 49.7% 61.0%  Fall 2022 cohort  2803 59.5%
% Retained at Massasoit % Transferred out % Retained Anywhere  High School Students (FT & PT) % Retained at Massasoit % Transferred out % Retained Anywhere  For purposes of this report, all high school  Total All New % Retained at Massasoit % Retained Anywhere  Fall-  Continuing Students % Retained at Massasoit % Transferred out	20.3% 25.6% 45.9%  485 29.1% 20.2% 49.3%  students are include  2638 45.1% 55.5%  to-Fall Reten Fall 2018 cohort  4357 57.6% 7.6%	24.2% 20.1% 44.3%  468 42.9% 22.0% 65.0%  d, whether or not ne 2589 46.6% 57.2%  tion of Conti Fall 2019 cohort 4048 54.8% 8.5%	20.7% 25.2% 45.9%  543 54.5% 15.7% 70.2%  ew to Massasoit.  2015 52.6% 64.2%  nuing Studer Fall 2020 cohort 3650 59.6% 7.8%	20.5% 15.7% 36.2% 693 56.0% 12.8% 68.8% 2196 50.8% 61.4% 1ts Fall 2021 cohort 3289 54.5% 8.5%	17.5% 20.3% 37.8%  609 52.1% 11.3% 63.4%  2007 49.7% 61.0%  Fall 2022 cohort 2803 59.5% 8.8%
% Retained at Massasoit % Transferred out % Retained Anywhere  High School Students (FT & PT) % Retained at Massasoit % Transferred out % Retained Anywhere  For purposes of this report, all high school  Total All New % Retained at Massasoit % Retained Anywhere  Fall-  Continuing Students % Retained at Massasoit % Transferred out % Retained Anywhere	20.3% 25.6% 45.9%  485 29.1% 20.2% 49.3%  students are include  2638 45.1% 55.5%  to-Fall Reten Fall 2018 cohort  4357 57.6% 7.6% 65.2%	24.2% 20.1% 44.3%  468 42.9% 22.0% 65.0% d, whether or not ne 2589 46.6% 57.2%  tion of Conti Fall 2019 cohort 4048 54.8% 8.5% 63.3%	20.7% 25.2% 45.9%  543 54.5% 15.7% 70.2%  ew to Massasoit.  2015 52.6% 64.2%  nuing Studer Fall 2020 cohort  3650 59.6% 7.8% 67.4%	20.5% 15.7% 36.2% 693 56.0% 12.8% 68.8% 2196 50.8% 61.4% 1ts Fall 2021 cohort 3289 54.5% 8.5% 63.1%	17.5% 20.3% 37.8%  609 52.1% 11.3% 63.4%  2007 49.7% 61.0%  Fall 2022 cohort 2803 59.5% 8.8% 68.4%
% Retained at Massasoit % Transferred out % Retained Anywhere  High School Students (FT & PT) % Retained at Massasoit % Transferred out % Retained Anywhere  For purposes of this report, all high school  Total All New % Retained at Massasoit % Retained Anywhere  Fall-  Continuing Students % Retained at Massasoit % Transferred out % Retained Anywhere  Grand Total (Fall Credit Students)	20.3% 25.6% 45.9%  485 29.1% 20.2% 49.3%  students are included  2638 45.1% 55.5%  to-Fall Reten Fall 2018 cohort  4357 57.6% 7.6% 65.2%	24.2% 20.1% 44.3%  468 42.9% 22.0% 65.0%  d, whether or not not 2589 46.6% 57.2%  tion of Conti Fall 2019 cohort 4048 54.8% 8.5% 63.3%	20.7% 25.2% 45.9%  543 54.5% 15.7% 70.2%  ew to Massasoit.  2015 52.6% 64.2%  nuing Studer Fall 2020 cohort 3650 59.6% 7.8% 67.4%	20.5% 15.7% 36.2% 693 56.0% 12.8% 68.8% 2196 50.8% 61.4% 1ts Fall 2021 cohort 3289 54.5% 8.5% 63.1%	17.5% 20.3% 37.8%  609 52.1% 11.3% 63.4%  2007 49.7% 61.0%  Fall 2022 cohort 2803 59.5% 8.8% 68.4%  4801
% Retained at Massasoit % Transferred out % Retained Anywhere  High School Students (FT & PT) % Retained at Massasoit % Transferred out % Retained Anywhere  For purposes of this report, all high school  Total All New % Retained at Massasoit % Retained Anywhere  Fall-  Continuing Students % Retained at Massasoit % Transferred out % Retained Anywhere  Grand Total (Fall Credit Students) % Returned for Fall	20.3% 25.6% 45.9%  485 29.1% 20.2% 49.3%  students are include  2638 45.1% 55.5%  to-Fall Reten Fall 2018 cohort  4357 57.6% 7.6% 65.2%  6995 43.0%	24.2% 20.1% 44.3%  468 42.9% 22.0% 65.0%  d, whether or not not 2589 46.6% 57.2%  tion of Conti Fall 2019 cohort 4048 54.8% 8.5% 63.3%  6637 41.2%	20.7% 25.2% 45.9%  543 54.5% 15.7% 70.2%  ew to Massasoit.  2015 52.6% 64.2%  nuing Studer Fall 2020 cohort 3650 59.6% 7.8% 67.4%  5665 43.6%	20.5% 15.7% 36.2% 693 56.0% 12.8% 68.8% 2196 50.8% 61.4% 1ts Fall 2021 cohort 3289 54.5% 8.5% 63.1%	17.5% 20.3% 37.8%  609 52.1% 11.3% 63.4%  2007 49.7% 61.0%  Fall 2022 cohort 2803 59.5% 8.8% 68.4%  4801 42.8%
% Retained at Massasoit % Transferred out % Retained Anywhere  High School Students (FT & PT) % Retained at Massasoit % Transferred out % Retained Anywhere  For purposes of this report, all high school Total All New % Retained at Massasoit % Retained Anywhere  Fall-  Continuing Students % Retained at Massasoit % Transferred out % Retained Anywhere  Grand Total (Fall Credit Students) % Returned for Fall % Completed (did not return)	20.3% 25.6% 45.9%  485 29.1% 20.2% 49.3%  students are include  2638 45.1% 55.5%  to-Fall Reten Fall 2018 cohort  4357 57.6% 7.6% 65.2%  6995 43.0% 9.9%	24.2% 20.1% 44.3%  468 42.9% 22.0% 65.0%  d, whether or not not 2589 46.6% 57.2%  tion of Conti Fall 2019 cohort 4048 54.8% 8.5% 63.3%  6637 41.2% 10.4%	20.7% 25.2% 45.9%  543 54.5% 15.7% 70.2%  ew to Massasoit.  2015 52.6% 64.2%  nuing Studer Fall 2020 cohort  3650 59.6% 7.8% 67.4%  5665 43.6% 13.6%	20.5% 15.7% 36.2% 693 56.0% 12.8% 68.8% 2196 50.8% 61.4% 115 Fall 2021 cohort 3289 54.5% 63.1% 5485 40.2% 12.8%	17.5% 20.3% 37.8%  609 52.1% 11.3% 63.4%  2007 49.7% 61.0%  Fall 2022 cohort  2803 59.5% 8.8% 68.4%  4801 42.8% 12.7%
% Retained at Massasoit % Transferred out % Retained Anywhere  High School Students (FT & PT) % Retained at Massasoit % Transferred out % Retained Anywhere  For purposes of this report, all high school  Total All New % Retained at Massasoit % Retained Anywhere  Fall-  Continuing Students % Retained at Massasoit % Transferred out % Retained Anywhere  Grand Total (Fall Credit Students) % Returned for Fall % Completed (did not return) % Retained at Massasoit	20.3% 25.6% 45.9%  485 29.1% 20.2% 49.3%  students are included  2638 45.1% 55.5%  to-Fall Reten Fall 2018 cohort  4357 57.6% 7.6% 65.2%  6995 43.0% 9.9% 52.9%	24.2% 20.1% 44.3%  468 42.9% 22.0% 65.0%  d, whether or not not 2589 46.6% 57.2%  tion of Conti Fall 2019 cohort 4048 54.8% 8.5% 63.3%  6637 41.2% 10.4% 51.6%	20.7% 25.2% 45.9%  543 54.5% 15.7% 70.2%  ew to Massasoit.  2015 52.6% 64.2%  nuing Studer Fall 2020 cohort  3650 59.6% 7.8% 67.4%  5665 43.6% 13.6% 57.1%	20.5% 15.7% 36.2% 693 56.0% 12.8% 68.8% 2196 50.8% 61.4% 1ts Fall 2021 cohort 3289 54.5% 8.5% 63.1% 5485 40.2% 12.8% 53.1%	17.5% 20.3% 37.8%  609 52.1% 11.3% 63.4%  2007 49.7% 61.0%  Fall 2022 cohort 2803 59.5% 8.8% 68.4%  4801 42.8% 12.7% 55.5%
% Retained at Massasoit % Transferred out % Retained Anywhere  High School Students (FT & PT) % Retained at Massasoit % Transferred out % Retained Anywhere  For purposes of this report, all high school Total All New % Retained at Massasoit % Retained Anywhere  Fall-  Continuing Students % Retained at Massasoit % Transferred out % Retained Anywhere  Grand Total (Fall Credit Students) % Returned for Fall % Completed (did not return)	20.3% 25.6% 45.9%  485 29.1% 20.2% 49.3%  students are include  2638 45.1% 55.5%  to-Fall Reten Fall 2018 cohort  4357 57.6% 7.6% 65.2%  6995 43.0% 9.9%	24.2% 20.1% 44.3%  468 42.9% 22.0% 65.0%  d, whether or not not 2589 46.6% 57.2%  tion of Conti Fall 2019 cohort 4048 54.8% 8.5% 63.3%  6637 41.2% 10.4%	20.7% 25.2% 45.9%  543 54.5% 15.7% 70.2%  ew to Massasoit.  2015 52.6% 64.2%  nuing Studer Fall 2020 cohort  3650 59.6% 7.8% 67.4%  5665 43.6% 13.6%	20.5% 15.7% 36.2% 693 56.0% 12.8% 68.8% 2196 50.8% 61.4% 115 Fall 2021 cohort 3289 54.5% 63.1% 5485 40.2% 12.8%	17.5% 20.3% 37.8%  609 52.1% 11.3% 63.4%  2007 49.7% 61.0%  Fall 2022 cohort  2803 59.5% 8.8% 68.4%  4801 42.8% 12.7%

NOTE: Retained = Enrolled for credit in subsequent Fall or completed/graduated prior to the Fall term (unduplicated count). Enrollment status (full or part time) based on initial term; subsequent enrollment may be full or part time.

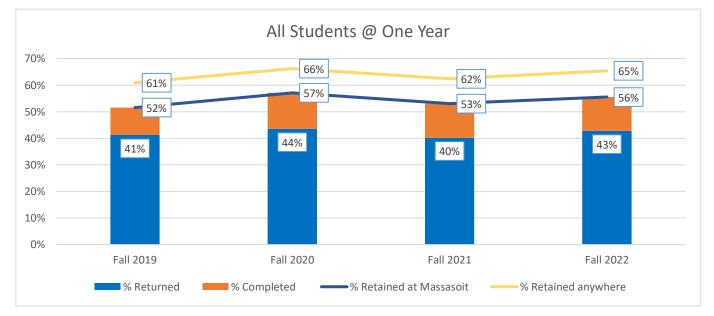
## **Fall-to-Fall Retention**

<sup>\*</sup>Transfer Out = Did not return for Fall or graduate; enrolled at a different institution in Fall.





Enrollment status (full or part time) based on initial term; subsequent enrollment may be full or part time.



<sup>\*</sup>Retained = Returned for Fall or Graduated prior to the Fall term.